



MODEL: 12504050

3 PIECE BAR SET

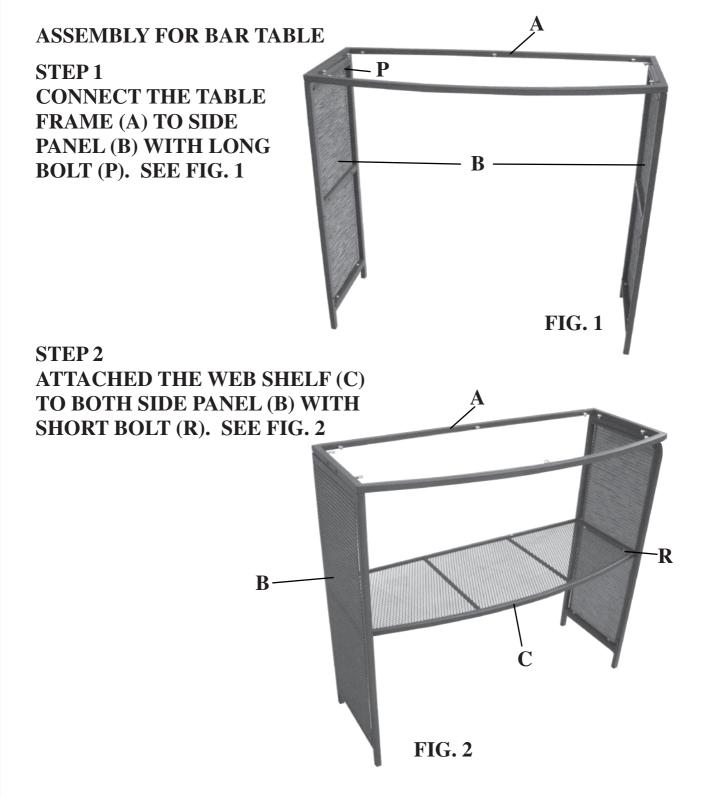
PARTS LIST AND HARDWARE

NO	HARDWARE LIST	QTY
A	TABLE FRAME	1 PC
В	SIDE PANEL	2 PCS
C	WEB SHELF	1 PC
D	FRONT PANEL	1 PC
E	CANOPY POLE	2 PCS
F	CANOPY SIDE FRAME	2 PCS
G	CANOPY MAIN FRAME ======	2 PCS
Н	CANOPY ROOF FRAME	1 PC
I	GLASS TABLE TOP	1 PC
J	CANOPY	1 PC
K	CHAIR SEAT	2 PCS
L	CHAIR LEG	4 PCS
M	CHAIR UPPER TUBE	2 PCS
N	CHAIR BOTTOM TUBE	4 PCS
О	KNOB KIT	2 PCS
P	LONG BOLT (45MM) WITH WASHER	4 PCS
Q	MEDIUM BOLT (30MM) WITH WASHER	16 PCS
R	SHORT BOLT (15MM) WITH WASHER	32 PCS
S	PLASTIC CAP	52 PCS
T	ALLEN WRENCH	2 PCS

ASSEMBLY INSTRUCTIONS

PRECAUTIONS:

- 1. THE CARTON CONTAINS GLASS TABLE TOP. PLEASE UNPACK THE CARTON CAREFULLY.
- 2. IT IS RECOMMENDED TO HAVE 2 PEOPLE FOR ASSEMBLY.
- 3. PLEASE CHECK THE PARTS AND HARDWARE CAREFULLY TO MAKE SURE THERE ARE NO MISSING PARTS.



STEP 3
POSITION THE FRONT PANEL (D) TO BOTH SIDE PANELS (B)
WITH MEDIUM BOLT (Q) GET THE MEDIUM BOLT (Q) THROUGHT
THE STEEL BAR, THEN CONNECT THE STEEL BAR TO THE
TABLE FRAME (A). SEE FIG. 3

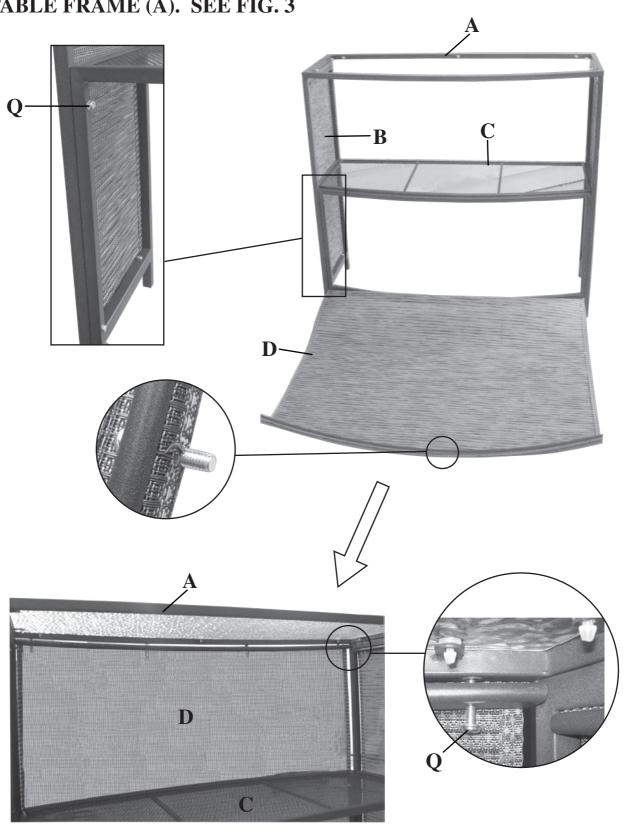
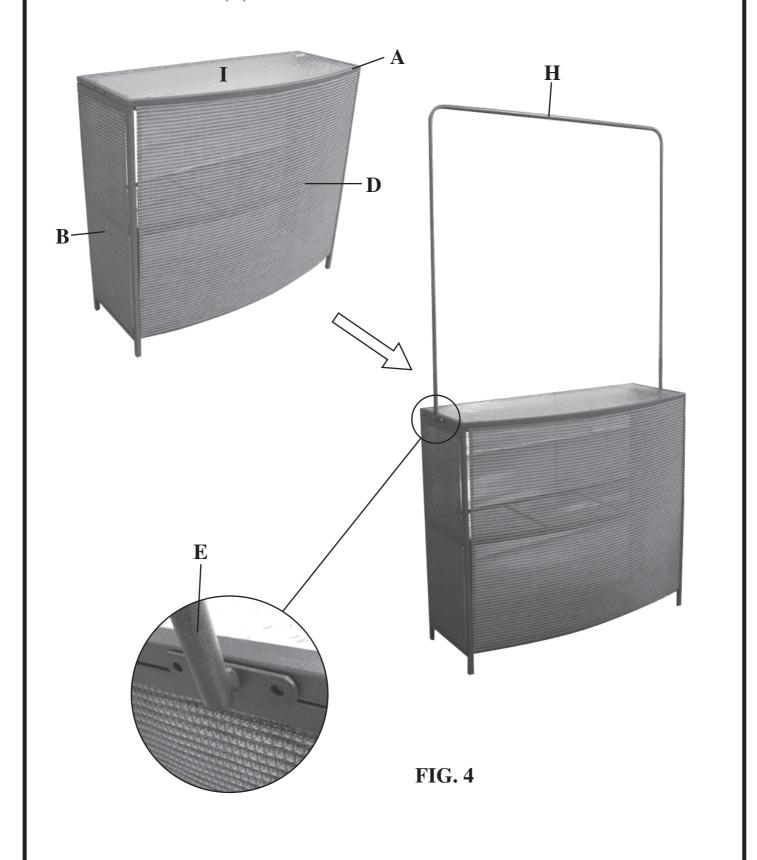
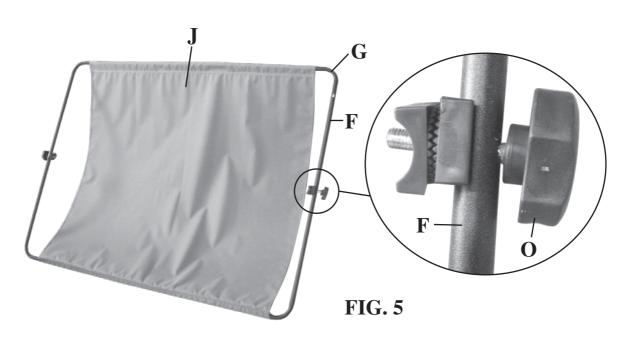


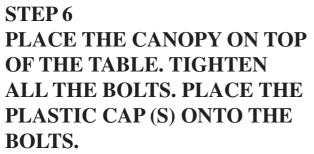
FIG. 3

STEP 4
PLACE THE GLASS TABLE TOP (I) INTO THE TABLE FRAME (A).
THEN CONNECT THE CANOPY POLE (E) TO TABLE FRAME (A)
WITH SHORT BOLT (R). JOIN CANOPY ROOF FRAME (H) TO
CANOPY POLE (E). SEE FIG. 4



STEP 5
ASSEMBLE THE CANOPY AS SHOWN BELOW.







TIGHTEN THIS KNOB TO ADJUST THE CANOPY TO THE DESIRED ANGLE.



ASSEMBLY FOR BAR CHAIR

STEP 1
CONNECT CHAIR UPPER TUBE (M) AND CHAIR BOTTOM
TUBE (N) TO CHAIR LEG (L) WITH SHORT BOLT (R).

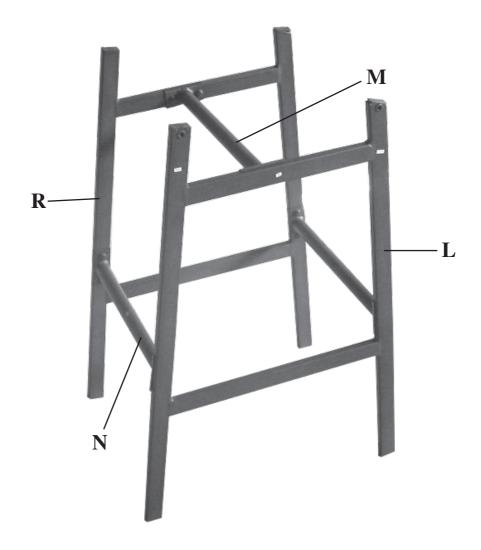



FIG. 1

STEP 2

PLACE CHAIR SEAT (K) INTO POSITION WITH MEDIUM BOLT (Q). MAKE SURE TO ATTACH IT AS PER THE FRONT AND REAR MARKING, SHOWN ON THE CHAIR LEG (L).





/!\ WARNING:

The items in this set have small parts including plastic caps which may fall off and become choking hazards for children under three. Children should be supervised carefully when they are near this furniture.

Do you have any questions? Missing small parts or hardware? If you need assistance with the assembly of your 3 PIECE BAR SET please e-mail our Customer Service Department at: support@fourstari.com or call us at (508) 435-4830 or (800) 639-3803

Please include the following information in your email:

- Where item was purchased
- Item, model, style or SKU number listed on instructions
- Part number, description of the part and quantity needed

This information will help us get the proper part to you faster