

MODEL: 11222326

SWIVEL BARSTOOL

PARTS AND HARDWARE

NO	HARDWARE LIST		QTY
A	BACK		1 PC
В	CHAIR CUSHION		1 PC
C	SEAT		1 PC
D	SWIVEL TRAY		1 PC
E	CHAIR CONNECTOR		1 PC
F	CHAIR CIRCLE		4 PCS
G	LEG		4 PCS
Н	BOLT		28 PCS
I	ALLEN WRENCH		1 PC
J	WOOD SCREW		4 PCS

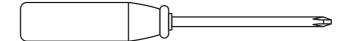
ASSEMBLY INSTRUCTIONS

CAUTION:

- 1. READ THIS INSTRUCTION MANUAL BEFORE YOU ASSEMBLE.
- 2. ASSEMBLE ON SOFT SURFACE TO PREVENT DAMAGE TO THE PRODUCT FINISH.

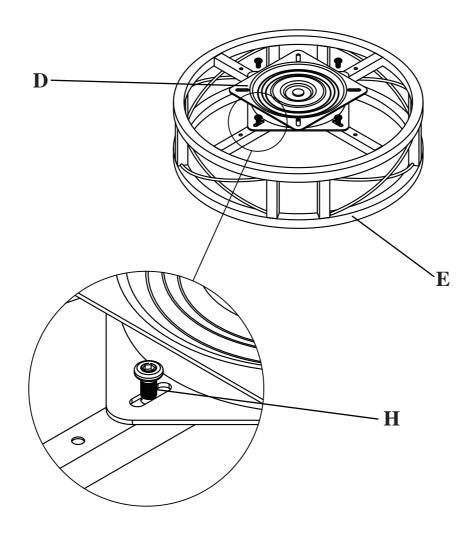
ASSEMBLY TOOL REQUIRED

PHILIPS SCREWDRIVER

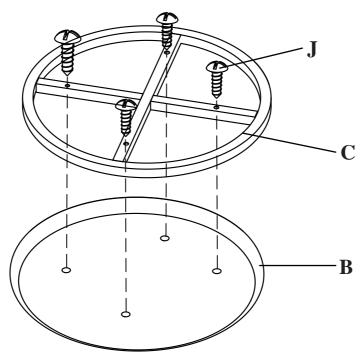


STEP 1

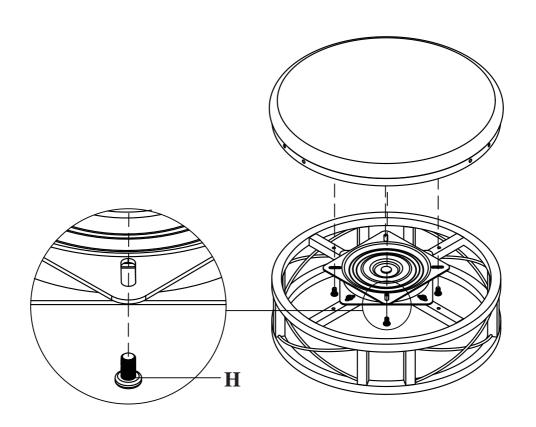
ATTACH SWIVEL TRAY (D) TO CHAIR CONNECTOR (E) USING BOLTS (H) AS SHOWN.



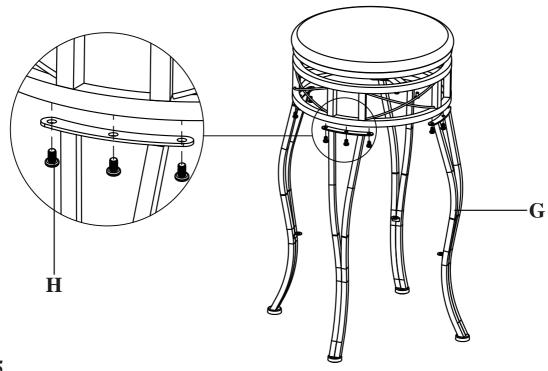
STEP 2
ATTACH CHAIR CUSHION (B) TO SEAT (C) USING WOOD SCREWS (J) AS SHOWN.



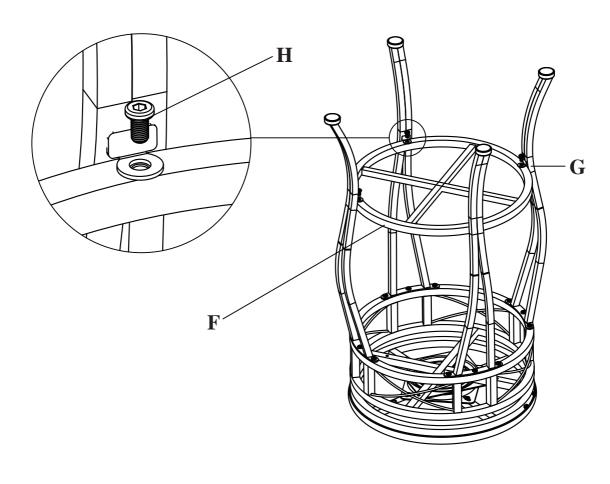
STEP 3
ATTACH STEP 2 FINISHED PART TO STEP 1 FINSHED PART USING BOLTS (H) AS SHOWN.



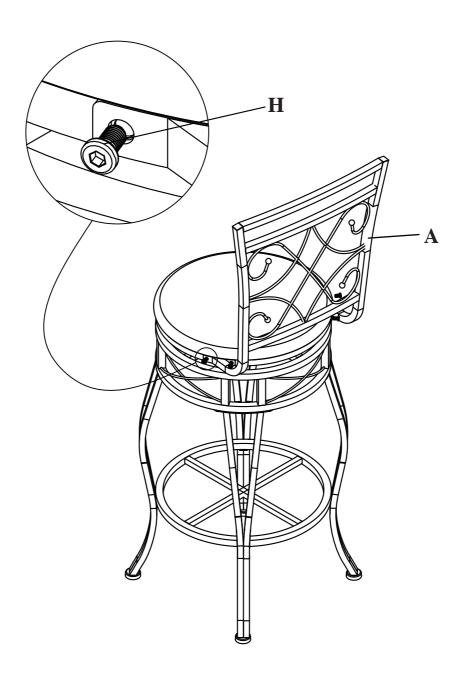
STEP 4
ATTACH LEGS (G) TO STEP 3 FINISHED PART USING BOLTS (H) AS SHOWN.



STEP 5
ATTACH CHAIR CIRCLE (F) TO LEGS (G) USING BOLTS (H)
AS SHOWN.



STEP 6
ATTACH BACK (A) TO STEP 5 FINISHED PART USING BOLTS (H) AS SHOWN.



Do you have any questions? Missing small parts or hardware? If you need assistance with the assembly of your SWIVEL BARSTOOL please e-mail our Customer Service Department at: Support@fourstari.com or call us at (508) 435-4830

or (800) 639-3803

Please include the following information in your email:

- Where item was purchased
- Item, model, style or SKU number listed on instructions or box
- Part number, description of the part and quantity needed

This information will help us get the proper part to you faster