

MODEL: 12504685DT

**METAL ROUND TABLE** 

## PARTS AND HAREWARE LIST

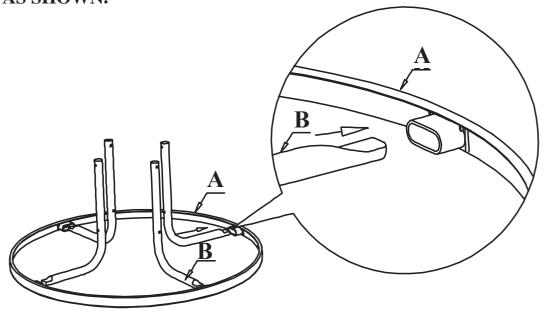
NO	PARTS LIST		QTY
A	TABLE	+ + + +	1 PC
В	UPPER LEG TUBE		4 PCS
C	LOWER LEG TUBE		4 PCS
D	PLASTIC SUPPORT		2 PCS
E	BOLTS		8 PCS
F	SPRING WASHER	0	8 PCS
G	ALLEN WRENCH		1 PC

## **ASSEMBLY INSTRUCTIONS**

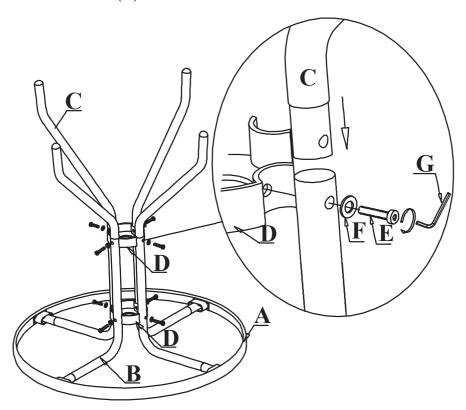
BEFORE BEGINNING, PLEASE REVIEW ASSEMBLY INSTRUCTIONS CAREFULLY. FOLLOW THEM STEP BY STEP.

STEP 1

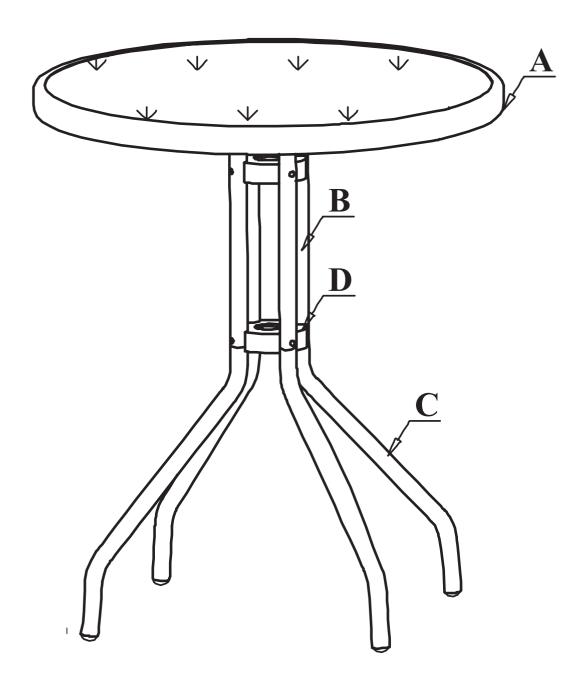
ATTACH UPPER LEG TUBES (B) TO EACH CORNER PLASTIC HOLES AS SHOWN.



STEP 2
INSERT THE LOWER LEG TUBES (C) TO UPPER LEG TUBES (B), THEN ATTACH THE PLASTIC SUPPORTS (D) TO EACH LEGS USING BOLTS (E) AND SPRING WASHER (F).



STEP 3
TIGHTEN ALL BOLTS USING ALLEN WRENCH (G).



Do you have any questions? Missing small parts or hardware? If you need assistance with the assembly of your

METAL ROUND TABLE please e-mail our Customer Service Department at:

support@fourstari.com or call us at (508) 473-7688

or (800) 639-3803

Please include the following information in your email:

- Where item was purchased
- Item, model, style or SKU number listed on instructions or box
- Part number, description of the part and quantity needed

This information will help us get the proper part to you faster