

MODEL: 11221721

COFFEE TABLE

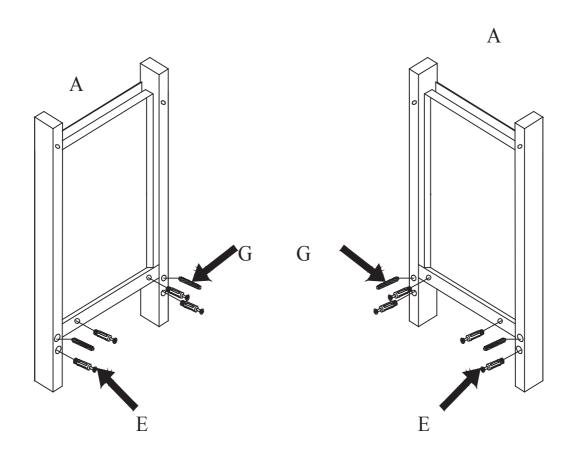
PARTS LIST AND HARDWARE

NO	HARDWARE LIST		QTY
A	LEG PANEL		2 PCS
В	BOTTOM PANEL		1 PC
C	SIDE PANEL		2 PCS
D	TOP PANEL		1 PC
E	CAMLOCK PIN		12 PCS
F	CAMLOCK		12 PCS
G	WOOD DOWEL		4 PCS
Н	BOLT		4 PCS
I	WASHER	0	4 PCS
J	ALLEN WRENCH		1 PC

ASSEMBLY INSTRUCTIONS

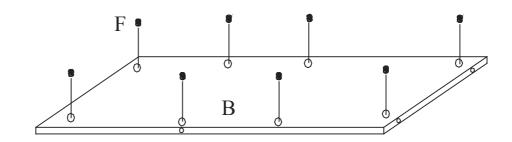
BEFORE YOU BEGIN,
PLEASE READ ASSEMBLY INSTRUCTIONS CAREFULLY.
FOLLOW THEM STEP BY STEP.

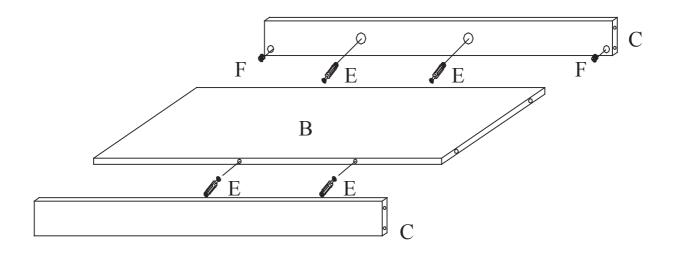
STEP 1 ATTACH CAMLOCK PIN (E) AND WOOD DOWEL (G) TO LEG PANEL (A) AS SHOWN.



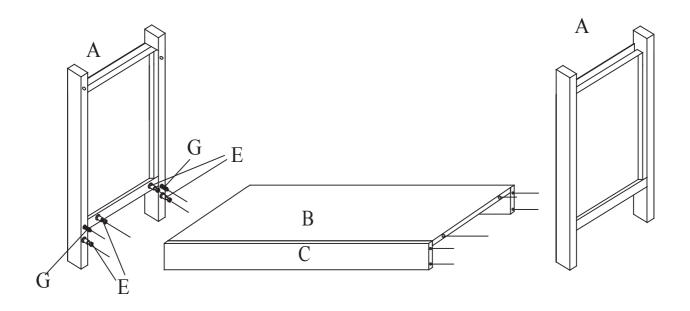
STEP 2

- 2.1 ATTACH CAMLOCK (F) TO THE HOLES OF BOTTOM PANEL (B) AND SIDE PANEL (C) AS SHOWN.
- 2.2 ATTACH SIDE PANEL (C) TO BOTTOM PANEL (B) USING CAMLOCK PIN (E) AS SHOWN.

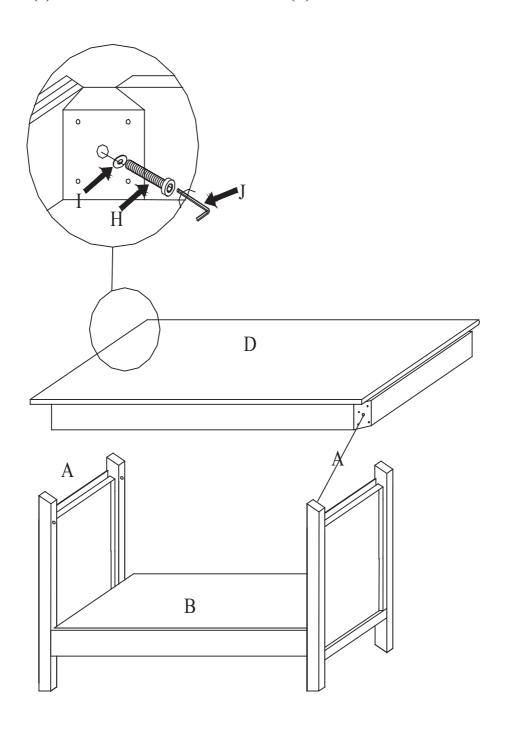




STEP 3
ATTACH LEG PANEL (A) TO BOTTOM PANEL (B) AND SIDE
PANEL (C) USING CAMLOCK PIN (E) AND WOOD DOWEL (G)
AS SHOWN.



STEP 4
ATTACH TOP PANEL (D) TO LEG PANEL (A) USING BOLT (H),
WASHER (I) AND ALLEN WRENCH (J) AS SHOWN.



Do you have any questions? Missing small parts or hardware? If you need assistance with the assembly of your COFFEE TABLE please e-mail our Customer Service Department at: support@fourstari.com or call us at (508) 435-4830

or (800) 639-3803

Please include the following information in your email:

- Where item was purchased
- Item, model, style or SKU number listed on instructions or box
- Part number, description of the part and quantity needed

This information will help us get the proper part to you faster